Concrete Manhole Systems strength and durability

October 2024



Access for Wastewater or Stormwater Systems

Humes manholes are extensively used throughout New Zealand. Made from strong, dense concrete Humes manholes are capable of withstanding infiltration and attack from corrosive environments. Components such as lids can be designed to HN-HO-72 loadings when required. Design expertise from experienced engineers is available for assistance on standard and non-standard products.



Features

- Strength and durability
- Manufactured to New Zealand standards
- Reinforced
- Modular precast system

Benefits

- High resistance to infiltration and leaking
- Able to meet all design requirements
- Reduced construction time with fewer traffic hold-ups, when compared to cast insitu

Applications

- Stormwater Manholes
- Sewer Manholes
- Pipeline junctions
- Pipeline direction changes



A Humes manhole is comprised of many components. These pages are guide to Humes standard sizes and weights.

Frames And Covers

Generally these are of cast iron or ductile iron construction conforming to the requirements of the appropriate local authority.

Riser sections: Mass Data (kg) - Concrete density 2500

Nominal Diameter	Nominal Riser Length (mm)									
mm	300	600	900	1200	1500	1800	2100	2400**		
300	23	45	68	91				185		
450	44	89	133	177				360		
600	68	136	204	272	340	409		553		
750	98	195	293	391	489	586		795		
900	131	261	392	523	654	784	915	1063		
1050	170	341	511	681	851	1022	1192	1385		
1200	213	425	638	851	1064	1276	1489	1730		
1350	258	516	775	1033	1291	1549	1807	2100		
1500	286	572	858	1143	1429	1715	2001	2325		
1800	403	805	1208	1611	2013	2416	2819	3275		
2050*	513	1027	1540	2053	2567	3080	3593	4175		
2300	732	1463	2195	2926	3658	4389	5121	5950		
3060								10675		

- Standard sizes vary from region to region. Check local sales centre for availability
- · Non-standard sizes can be manufactured upon request

*Even though this size is commonly referred to as 1950, the actual diameter is closer to 2050

Flanged Base Slab: Mass Data (kg) - Concrete density 2400

External Diameter	Internal Diameter	Nominal Base Thickness (mm)							
mm	mm	100	150	200	250				
1330	900	333	500						
1495	1050	421	632						
1660	1200	519	779						
1825	1350	628	942						
1975	1500	735	1103						
2310	1800	1006	1509	2012					
2540	2050		1824	2432					
2870	2300		2329	3105					
3710	3060		3892	5189	6486				

Riser Sections

All manhole lengths have flush joint male and female type ends. Provision is made in 1050 diameter risers for the following two options:

• Humes joint clamps



JOINT CROSS SECTION

Flanged Base Slab

Standard manhole flanged bases comprise circular slabs with minimum thicknesses shown in the table below.

The flange projects 150mm from the outer diameter of the manhole riser to provide resistance to floatation.

These reinforced base slabs are factory cast into a manhole riser of any specified standard length.

Provision is made for lifting and placing using swiftlift anchors.

· Add appropriate riser mass to obtain overall mass of

Adjustment Rings

Humes reinforced concrete adjustment rings have an internal diameter of 520mm (outside diameter 675mm) and 610mm. These are available in thicknesses from 30 to 300mm. The rings are placed over the opening in the manhole lid to make the final height adjustment when placing the frame and cover.

Lids

Reinforced concrete flat lids have diameters which conform to the outer diameters of manhole risers.

The standard opening of 530mm and 610mm diameter is eccentrically located approximately 150mm radially from the inside of the manhole wall. Swiflifts are provided.

The minimum thicknesses of standard lids are given in the table below.

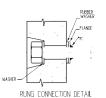
Ladder Rungs

Standard rungs comprise mild steel hot dipped galvanised units of 20mm diameter, 250mm width and 150mm depth; of plain or stepped (safety) type.

Rungs are supplied complete with nuts and steel and rubber washers. See inset diagram for assembly detail.

Provision is made in riser sections for rungs to fitted at 300mm intervals.

Stainless steel and plastic coated rungs are available, as are various types of ladders.



Unflanged Base

into the riser wall.

The standard unit comprises a base cast into the bottom section of a manhole riser. Thicknesses vary according to the manhole diameter, or client's specification.

All bases have reinforcement which is keyed

Adjustment Rings

Nominal Weight (kg)	11	18	25	35	45	81	11	12	134
Thickness (mm)	30	50	75	100	150	20	0 25	50	300

Lids: Mass Data (kg) — Concrete Density 2400

External Internal Diameter		Non	Opening				
mm	mm	75	100	150	200	250	
365	300	19	25				None
540	450	41	55				None
700	600	69	92				None
865	750	106	141	220			None
1030	900		200	300			None
1195	1050		216	324	432	541	540/610
1360	1200		296	444	591	739	540/610
1525	1350		385	578	771	964	540/610
1675	1500		476	714	952	1190	540/610
2010	1800			1063	1417	1771	540/610
2240	2050			1339	1786	2232	540/610
2570	2300			1788	2384	2980	540/610
3410	3060			3208	4278	5347	540/610

Add appropriate riser mass to obtain overall mass of complete base unit.

Unflanged Base: Mass Data (kg)

- Concrete Density 2400									
Internal Nominal Base Thickness (mm) Diameter									
mm	75	100	150	200	250				
300	13	17							
450	29	38							
600	51	68							
750	80	106							
900		153	229						
1050		208	312						
1200		271	407						
1350		344	515						
1500		424	636						
1800		611	916	1221					
2050			1188	1584					
2300			1496	1994					
3060			2647	3530	4412				

^{**}Actual length is 2440 and weights are given accordingly

Installation

The Swiftlift Manhole Lifting System

The Swiftlift Manhole Lifting System utilises specially designed spreader beams that are available for sale or hire from your local Humes outlet or branches of Alan H. Reid Engineering Ltd. The spreader beam has three chains which enables it to be used for single, double or three point lifts. When lifting a manhole lid with three lifting points the middle chain should be attached to the lifting point closest to the access hole. This minimises the load being applied to the centre of the beam.





Sealing Strip BM100

Commonly referred to as BM100, a preformed grey sealant based on high molecular weight cross linked butyl rubber. Used to join manhole risers, this product has a moderate amount of surface tack and deforms readily under moderate loading. Has a moderate amount of surface tack and deforms readily under moderate loading. To ensure a water tight seal, do not stretch the strip to fit the joint diameter. Instead, join two strips together ensuring an overlap of product of at least 50mm at each join in the strip. Has shelf life of 6 months when sealed and stored in cool dry conditions.

Titanseal

Titanseal is a self-adhering butyl rubber compound extruded into ready to use tape form for non-structural permanent, weathertight sealing of concrete surfaces. Titanseal in easy to handle rolls of tape with virtually unlimited storage life is easily applied, especially in confined spaces as there is no mixing and no agitation of the product. Titanseal can even be made to tack to damp surfaces, but it is prepared to be used on a dry primed surface. Titanseal adheres immediately, does not shrink and is unaffected by prolonged climate exposure.

For instructions on use, please refer to manufacturers instructions.

Humebond Epoxy Mortar

Used to join manhole risers and repair, although this can differ from area to area, eg cement mortar used as an alternative.

Disclaimer: Buyers and users of the products described in this brochure must make their own assessment of the suitability and appropriateness of the products for their particular use and the conditions in which they will be used. All queries regarding product suitability, purpose or installation should be directed to the nearest Humes Sales Centre for service and assistance. © Fletcher Concrete and Infrastructure Limited 2004.

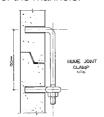
Humebond Epoxy Mortar is a convenient to use two part silica sand filled adhesive and jointing system developed especially for construction and concrete work.

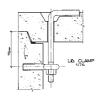
Humebond will cure under most conditions in thick film to an extremely hard durable surface with negligible exotherm and shrinkage.

Suitable as a patching and forming compound for all concrete products. Used to seal concrete in drainage and construction applications.

Humes Joint Clamps

In some regions this jointing system is required to hold risers, lids and bases together to maintain water tightness where manholes could be subject to lateral forces. The system uses galvanised mild steel clamps fitted across the joints after the placement of a sealing compound. Clamps are fitted after the basic construction of the manhole.





Non-standard manholes

Components of non-standard type and dimensions can be produced for special applications, such as pumping stations wells and shafts. These requirements should be discussed with the nearest Humes sales office.

Manufacturing standards

Humes Concrete Manholes are manufactured to pipe standards NZS 3107 and precast standards NZS 3109 with surface finishes to NZS 3114.





HUM-TECH-20241010